### 

# **Supershield EG-82T**

SELF-SHIELD FLUX CORED CONSUMABLE FOR ELECTRO GAS ARC WELDING PROCESS OF HIGH TENSILE STEEL

2019.09

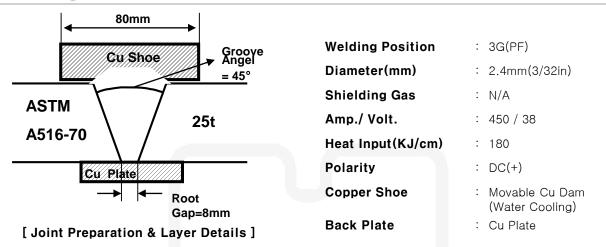
# HYUNDAI WELDING CO., LTD.

<u> </u>	

Specification	<b>AWS A5.26</b> EG82T-G
Applications	Vertical-up, Self-shielded, V-groove & Square Butt joint single pass electro gas arc welding process for Storage tank fabrication and pressure vessels.
Characteristics on Usage	Supershield EG-82T are self shielded consumable used for electro gas arc welding process (EGW). This wire provide good bead appearance and good mechanical properties, thin slag which removes easily and cleanly. It provides highly efficient welding by electro gas process. It is suitable for welding of High strength low alloy steel
Note on Usage	Do not use shielding gas

## Mechanical Properties & Chemical Composition of All Weld Metal

#### **\* Welding Conditions**



#### Mechanical Properties of all weld metal

Consumable		Tensile Test			oact Test · Ibs)
Supershield	YS MPa(lbs/in²)	TS MPa(Ibs/in²)	EL(%)	-29℃(-20°F)	<b>-40℃(-40</b> °F)
EG-82T	539(78,000)	681(99,000)	24	65(48)	50(37)
AWS A5.26 EG82T-G	≥410 (60,000)	550~700 (80,000~102,000)	≥ 20		nt −29℃ s at −20°F)


#### Chemical Analysis of all weld metal(wt%)

Consumable	С	Si	Mn	Р	S	Мо	Ni
Supershield EG-82T	0.051	0.37	1.50	0.005	0.003	0.35	1.22
AWS A5.26 EG82T-G			٦	lot Specifie	d		


This information is provided solely for the purpose of confirming product conformance with applicable standards. The serviceability of a product or structure utilizing this type of information is and must be the sole responsibility of the builder/user. Many variables beyond the control of HYUNDAI WELDING CO., LTD. affect the results obtained in applying this type of information. These variables include, but are not limited to, welding procedure, shielding gas, plate chemistry and temperature, weldment design, fabrication methods and service requirements.

# **Bead Appearance & Micro Structure**

#### Bead Appearance



Macro Structure



This information is provided solely for the purpose of confirming product conformance with applicable standards. The serviceability of a product or structure utilizing this type of information is and must be the sole responsibility of the builder/user. Many variables beyond the control of HYUNDAI WELDING CO., LTD. affect the results obtained in applying this type of information. These variables include, but are not limited to, welding procedure, shielding gas, plate chemistry and temperature, weldment design, fabrication methods and service requirements.

# **Proper Welding Condition**

#### Welding Conditions

Consumable	Shielding	стур	Welding Position	Wire Feed Speed	Amp.(A) / Volt.(V)
	Gas		Position	m/min (in/min)	2.4mm(3/32in)
				6.4(250)	380~450 / 34
Supershield		38mm	V III	7.6(300)	450~480 / 36
ÉG-82T	N/A	(1.5in)	V-Up	8.9(350)	480~550 / 38
				10.2(400)	550~600 / 45

#### F No & A No

F No	A No
6	10

This information is provided solely for the purpose of confirming product conformance with applicable standards. The serviceability of a product or structure utilizing this type of information is and must be the sole responsibility of the builder/user. Many variables beyond the control of HYUNDAI WELDING CO., LTD. affect the results obtained in applying this type of information. These variables include, but are not limited to, welding procedure, shielding gas, plate chemistry and temperature, weldment design, fabrication methods and service requirements.